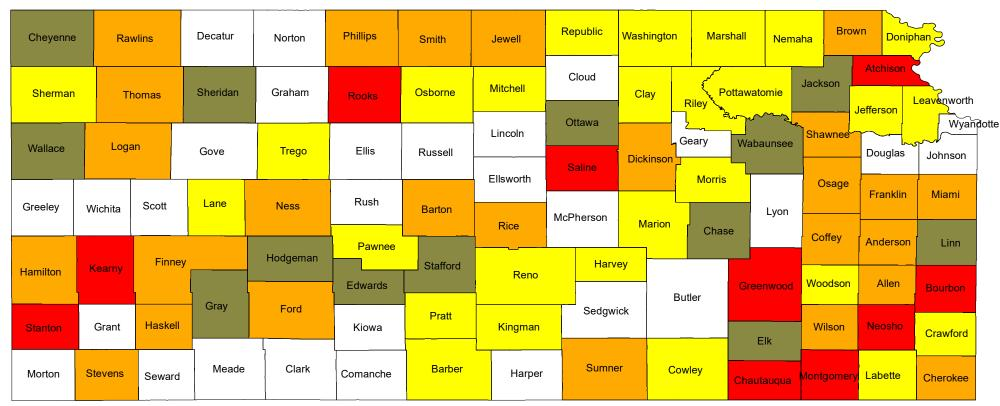


Past Year Suicide Attempt by Kansas County 2018

Percent of 6th, 8th, 10th, & 12th grade students surveyed who responded "Yes, in the last 30 days" or "Yes, in the past year" to the following question: "Have you ever tried to kill yourself? (If yes, please choose the most recent answer.)"



Blank = Participation < 25%

Percent of Students

State Average 5.08%



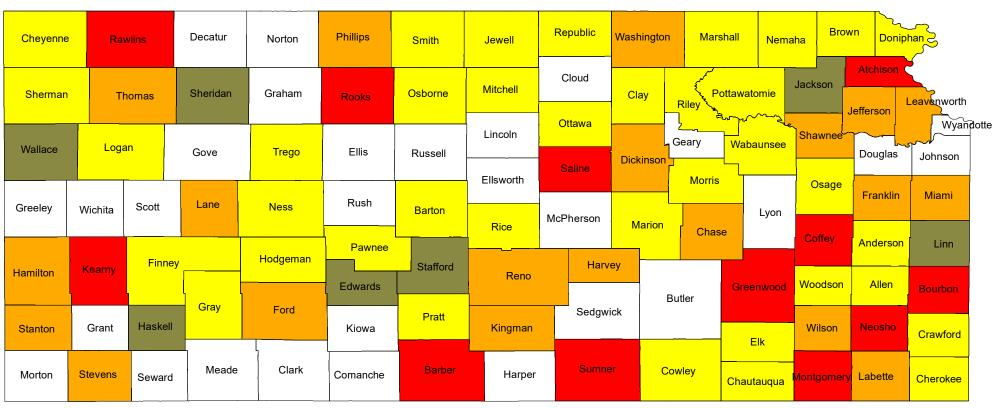






Past Year Plans for Suicide by Kansas County 2018

Percent of 6th, 8th, 10th, & 12th grade students surveyed who responded "Yes, in the last 30 days" or "Yes, in the past year" to the following question: "Have you ever made a plan about how you would kill yourself? (If yes, please choose the most recent answer.)"



Blank = Participation < 25%

Percent of Students

State Average 11.59%



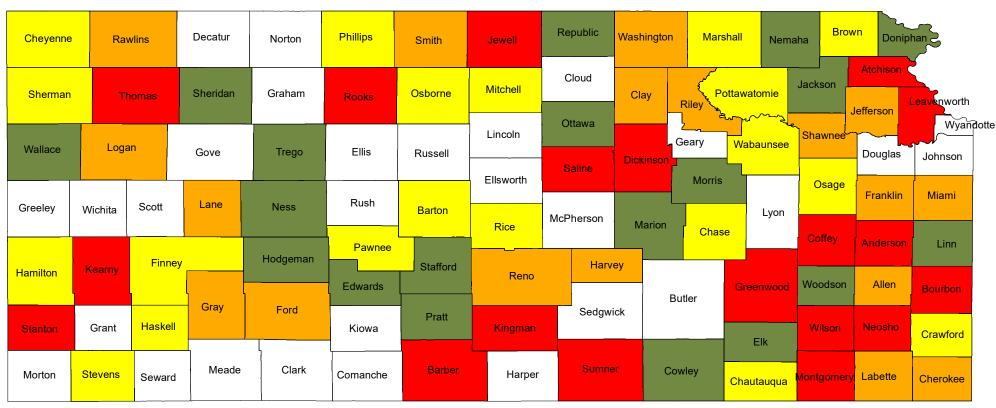






Past Year Thoughts of Suicide by Kansas County 2018

Percent of 6th, 8th, 10th, & 12th grade students surveyed who responded "Yes, in the last 30 days" or "Yes, in the past year" to the following question: "Have you ever seriously thought about killing yourself? (If yes, please choose the most recent answer.)"



Blank = Participation < 25%

Percent of Students

State Average 17.92%





