Kansas Fights Addiction (KFA) 2023 Grant Awards

Estimated Impact Reports

Table of Contents

1.	All Awards Report	3
2.	35 Treatment Awards Report	8

3. 24 Prevention Awards Report.....12

KFA Treatment and Prevention Awardees

Treatment Grant Awards

Prevention Grant Awards

31st Judicial District Drug Court, \$200,000 Bert Nash Community Mental Health Center, \$200,000 Church of the Resurrection, \$199,946 CKF Addiction Treatment, \$200,000 Community Health Center of Southeast KS, \$200,000 Cornerstones of Care, \$105,831.00 Crawford County Mental Health Center, \$200,000 DCCCA, Inc., \$200,000 DCCCA, Inc., \$200,000 Empower House Ministries, \$200,000 Friends of Recovery Association, \$200,000 Heartland Community Health Center, \$200,000 Heartland RADAC, \$30,000 High Plains Mental Health Center, \$87,819 High Point Advocacy & Resource Center, Inc, \$200,000 Hunter Health Clinic Inc., \$199,171 Kansas Department of Corrections, \$200,000 Kanza Mental Health & Guidance Center, \$200,000 Lorraine's House, \$57,000 Mental Health Association of South Central KS, \$150,621 Mirror, Inc., \$187,397 Mirror, Inc., \$48,785 New Beginnings Inc., \$195,000 New Chance Inc., \$197,980 Preferred Family Healthcare, Inc., \$199,293 Riley County Community Corrections, \$200,000 Saint Francis Community & Residential Services, \$200,000 Substance Abuse Center of Kansas, \$200,000 The Cedar House Foundation, \$25,000 The Center for Counseling & Consultation, \$177,375 The University of Kansas Health System, \$200,000 Third Judicial District of Kansas, \$200,000 Unified Government Public Health Department, \$200,000 Valeo Behavioral Health Care, \$200,000 Valley Hope Association, \$182,577

Citizens Foundation, \$129,997 CKF Addiction Treatment, \$200,000 Community Health Center of Southeast Kansas, \$150,050 Crawford County Sheriff's Office, \$19,654 DCCCA, Inc., \$194,519 First Call Alcohol/Drug Prevention & Recovery, \$170,059 Heartland Community Health Center, \$200,000 Johnson County Mental Health Center, \$200,000 Kansas Board of Pharmacy, \$200,000 Kansas Bureau of Investigation, \$110,000 Kansas Highway Patrol, \$186,293 Konza Prairie Community Health Center, Inc., \$200,000 Leavenworth County Sheriff's Office, \$199,226 Mirror Inc, \$132,814 Overland Park PD, \$195,000 Pratt Health Foundation, \$189,700 Prevention and Resiliency Services, \$200,000 Prime Fit Youth Foundation, \$198,983 Republic Co Hospital, \$177,943 Thrive Allen County, \$197,093 University of Kansas Medical Center Research Institute, \$199,929 University of Kansas Medical Center Research Institute, \$199,458 Wichita State University, \$119,038 Wilson County Health Department, \$109,520

Total Treatment Awarded: \$6,043,795

Total Prevention Awarded: \$4,079,276

Total Awarded Combined: \$10,123,071

Estimated Impact from the 59 KFA Awards (35 Treatment, 24 Prevention)



Number (%) of Awards Addressing Each Priority Area												
Treatment	Recovery	Harm Reduction	Linkages to Care	Prevention	Providers & Health Systems	Public Safety & First Responders						
33 (25.8%)	21 (16.4%)	15 (11.7%)	18 (14.1%)	17 (43.59%)	13 (33.33%)	9 (23.08%)						

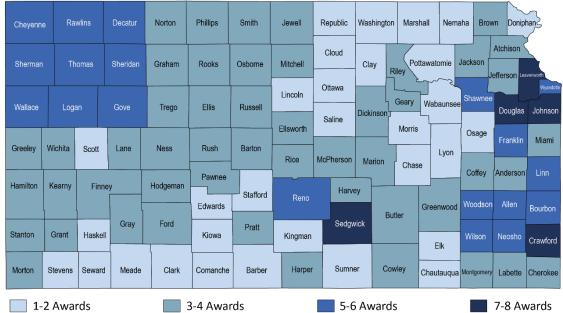
Cheyenn	_e Ra	wlins	Decatur	Norton	Phillips	Smith	Jewell	Republic	Washingt	on Mars	shall Nema	aha Brov	vn Donip	han	
Sherman	 1 Tł	nomas	Sheridan	Graham	Rooks	Osborne	Mitchell	Cloud	Clay	Riley	ttawatomie	Jackson	Atchison		
Wallace				rict 1 5.26%)	Filia	Duccell	Lincoln	Ottawa		1 Geary	Wabaunsee	r l	Douglas	Wyandotto	
wanace	Log		Gove	Trego	Ellis	Russell	Ellsworth	Saline	Dickinsor	Morris	Distric 30 (31.5		Dist	fict 3 6.84%)	
Greeley	Wichita	Scott	Lane	Ness	Rush	Barton	Rice	McPherson	Marion	Chas	Lyon	Osage	Franklin	Miami	ļ
Hamilton	Kearny	Finn	ey	Hodgeman	Pawnee	Stafford	Reno	Harv	ey			Coffey	Anderson	Linn	
			Grav	Ford	Edwards			Sedgv	wick	Butler	Greenwood	Woodson	Allen	Bourbon	
Stanton	Grant	Haskel	1 1		Kiowa	Pratt	Kingman		Distric		Elk	Wilson	Neosho	Crawford	
Morton	Stevens	Seward	Meade	Clark	Comanche	Barber	Harper		er C	4%) Cowley	Chautauqua	Montgomery	Labette	Cherokee	

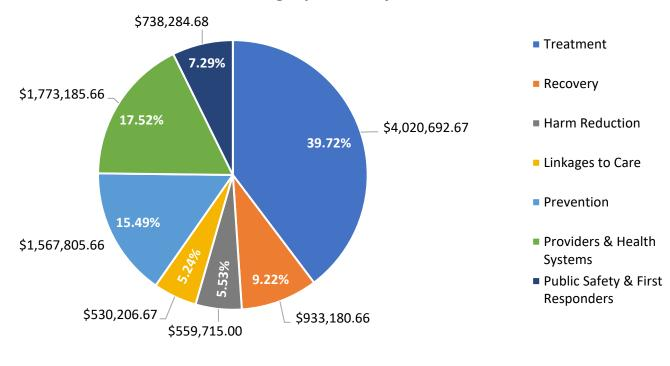
Kansas Congressional Districts the 59 KFA Awards Proposed to Serve

11 Statewide Awards (11.58%)

Kansas Counties the 59 KFA Awards Proposed to Serve

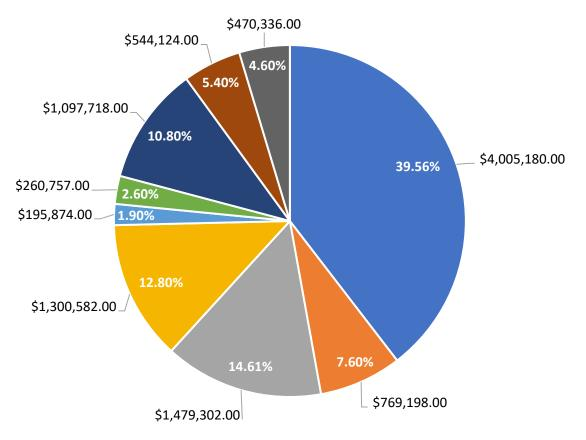
105/105 (100%) counties are proposed to be served via non-statewide awards.





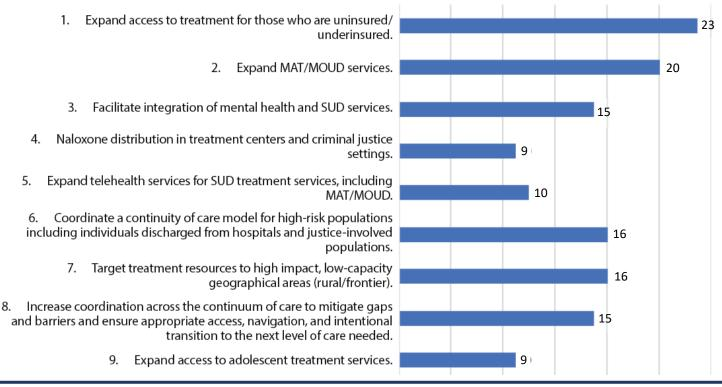
Estimated Budget per Priority Area - All Awards

Total Awarded by Budget Category - All Awards

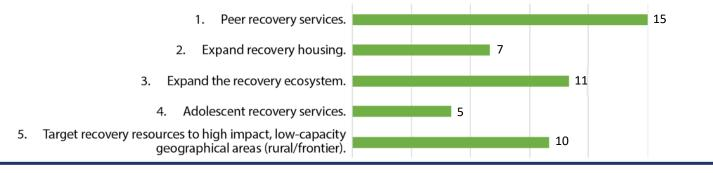


Salaries Benefits Contractual Supplies Travel/Education Equipment Other Capital Indirect

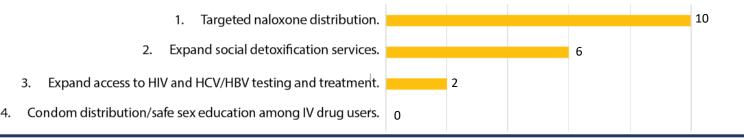
Treatment Strategies Proposed to Address



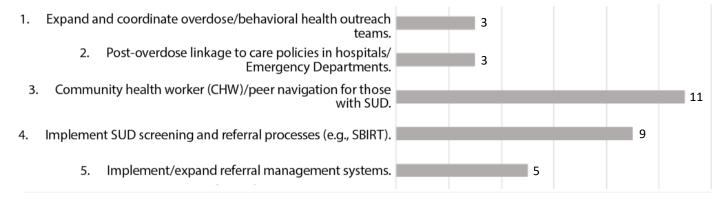
Recovery Strategies Proposed to Address



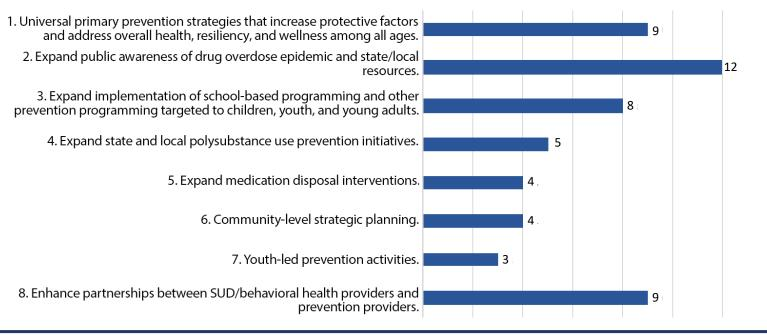
Harm Reduction Strategies Proposed to Address



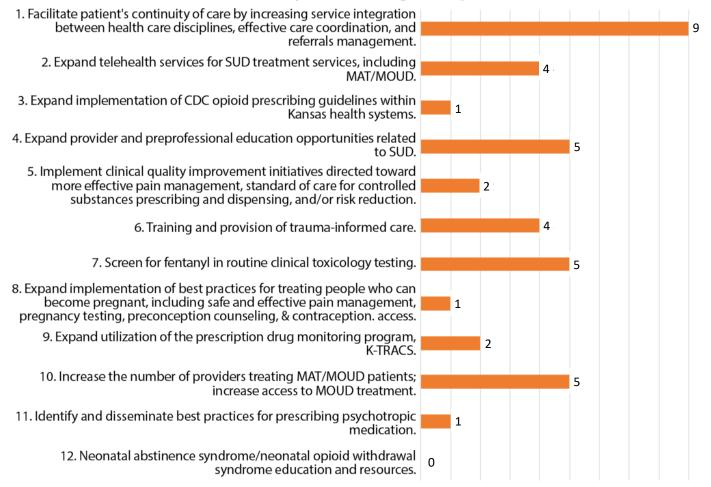
Linkage to Care Strategies Proposed to Address



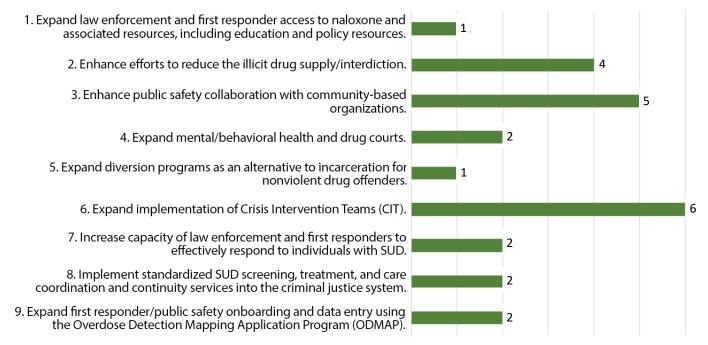
Prevention Strategies Proposed to Address

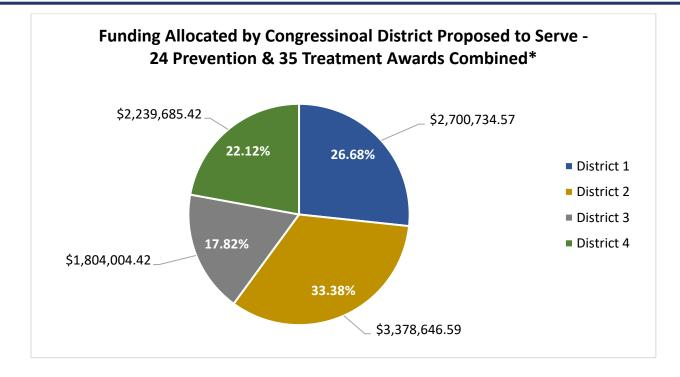


Providers & Health Systems Strategies Proposed to Address



Public Safety & First Responders Strategies Proposed to Address





Total Awarded: \$10,123,071.00

Treatment Awards: \$6,043,795.00

Prevention Awards: \$4,079,276.00

*Applications proposing to serve more than one congressional district had total budget split evenly across proposed districts to be served, including statewide proposals split evenly across all four districts.

Disclaimer: all data compiled within this report were collected from the grant applications and budgets submitted by the awarded organization and are simply estimations based on the information provided at the time of application submission. Actual grant results may vary.

Estimated Impact from the 35 KFA Treatment Awards



Number of Priority Areas Awards Propose to Address									
Number of	Number (%) of								
Areas	Awards								
1 Priority Area	9 (25.7%)								
2 Priority Areas	8 (22.9%)								
3 Priority Areas	10 (28.6%)								
4 Priority Areas	8 (22.9%)								

Kansas

Number (%) of Awards Addressing Each Priority Area										
Treatment	Recovery	Harm Reduction	Linkages to Care							
33 (37.9%)	21 (24.1%)	15 (17.2%)	18 (20.7%)							

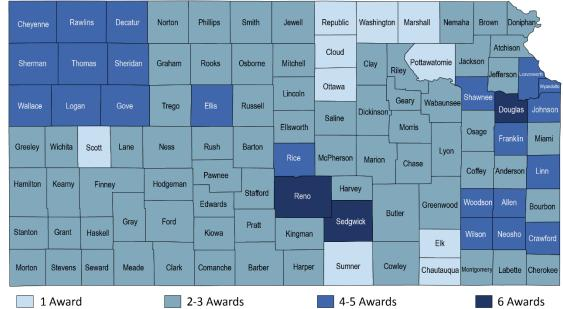
Cheyenne	e Ra	awlins	Decatur	Norton	Phillips	Smith	Jewell	Republic	Washingt	ton Mars	hall Nem	aha Bro	wn Donip	hans
Sherman	Т	homas	Sheridar	Graham	Rooks	Osborne	Mitchell	Cloud	Clay	Riley	ttawatomie	Jackson	Atchison ^C	
Wallace Logan				t <mark>rict 1</mark> 9.03%)	Ellis	Russell	Lincoln	Ottawa		Geary	Wabaunse	γ l	Douglas	Wyando
vvanace	LOU		Gove	Trego		Russen	Ellsworth	Saline	Dickinson	Г	Distric 8 (29.0		Dist	rict 3 6.13%
Greeley	Wichita	Scott	Lane	Ness	Rush	Barton	Rice	McPherson	Marion	Chas	Lyon	Osage	Franklin	Miam
Hamilton	Kearny	Fin	iney	Hodgeman	Pawnee	Stafford	Reno	Harve	ey			Coffey	Anderson	Linn
					Edwards			Sedgwick		Butler	Greenwood utler		n Allen	Bourbon
Stanton	Grant	Hask	ell Gray	Ford	Kiowa	Pratt	Kingman		Distri		Elk	Wilson	Neosho	Crawford
Morton	Stevens	Sewa	rd Meade	e Clark	Comanche	Barber	Harper	Sumne	0 (16. ' ^{97 C}	13%) Cowley	Chautauqua	a Montgomer	Labette	Cheroke

Congressional Districts the 35 KFA Treatment Awards Proposed to Serve

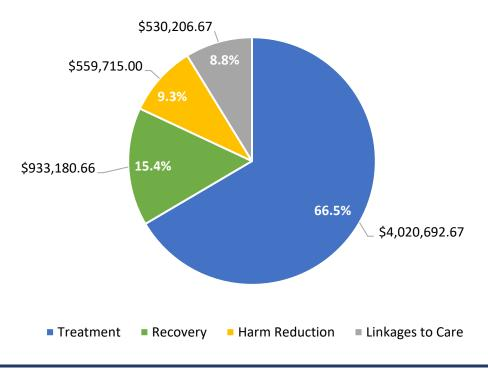
6 Statewide Awards (9.68%)

Kansas Counties the 35 KFA Treatment Awards Proposed to Serve

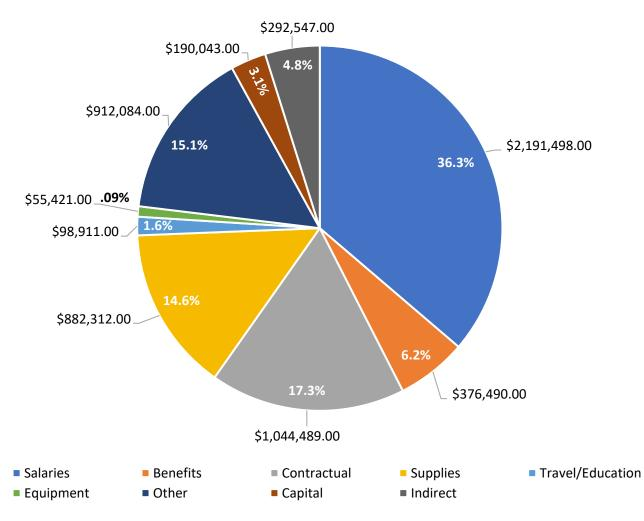
105/105 (100.0%) counties served via non-statewide awards.



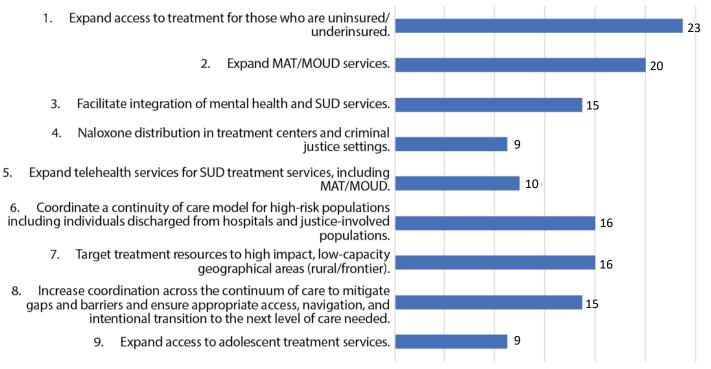
Estimated Budget per Priority Area - 35 Treatment Awards



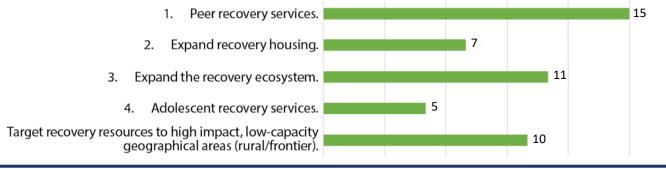
Total Awarded by Budget Category - 35 Treatment Awards





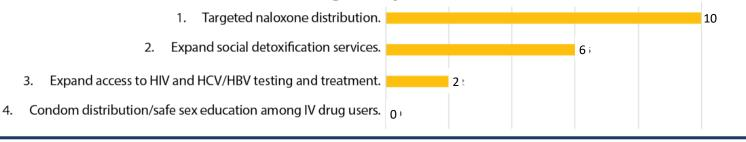


Recovery Strategies Proposed to Address

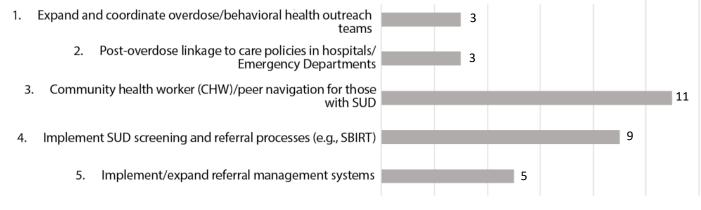


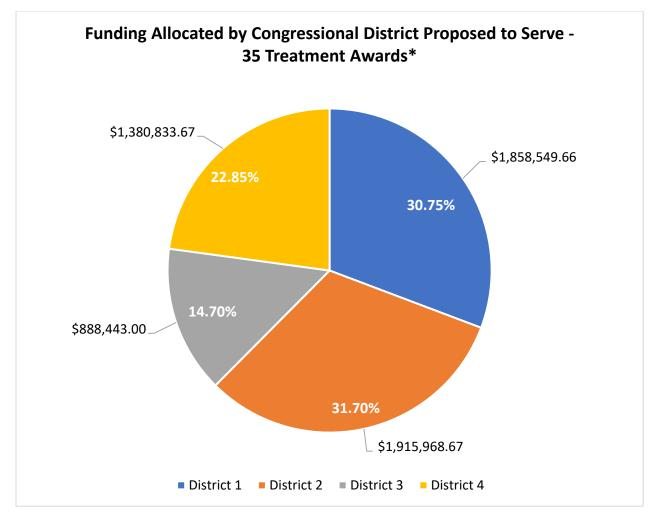
Harm Reduction Strategies Proposed to Address

5.



Linkage to Care Strategies Proposed to Address





Total Treatment Funding Awarded: \$6,043,795.00

*Applications proposing to serve more than one congressional district had total budget split evenly across proposed districts to be served, including statewide proposals split evenly across all four districts.

Disclaimer: all data compiled within this report were collected from the grant applications and budgets submitted by the awarded organization and are simply estimations based on the information provided at the time of application submission. Actual grant results may vary.

.....

Estimated Impact from the 24 KFA Prevention Awards



1,400 naloxone kits distributed.

29.288 estimated served.

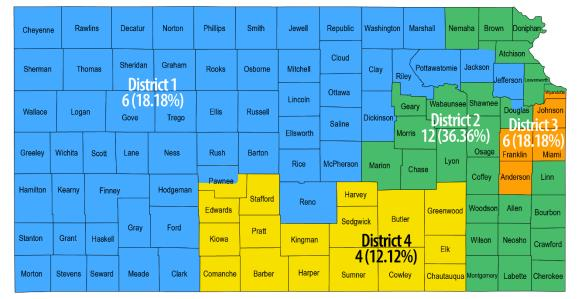


22,000 medication disposal bags distributed.

4,000 fentanyl test strips distributed.

Number (%) of Awards Addressing Each Priority Area									
Prevention	Providers & Health Systems	Public Safety & First Responders							
17 (43.59%)	13 (33.33%)	9 (23.08%)							
17 (43.59%)									

Number of Priority Areas Awards Propose to Address									
Number of	Number (%) of								
Areas	Awards								
1 Priority Area	14 (58.33%)								
2 Priority Areas	5 (20.83%)								
3 Priority Areas	5 (20.83%)								



Kansas

Congressional Districts the 24 KFA Prevention Awards Proposed to Serve

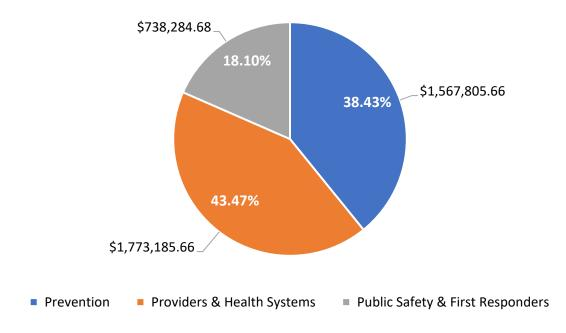
5 Statewide Awards (15.15%)

Kansas Counties the 24 KFA Prevention Awards Proposed to Serve

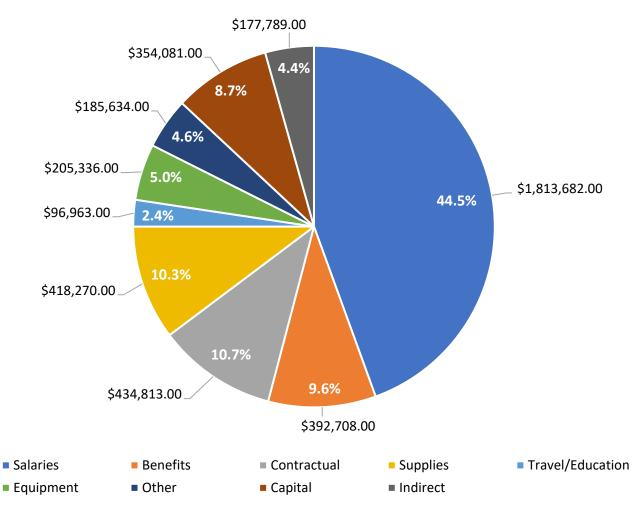
52/105 (49.5%) counties served via non-statewide awards.

Cheyenn	e Ra	wlins	Decatur	Norton	Phillips	Smith	Jewell	Republic	Washing	ton Marsi	hall Nem	aha Bro	wn Donip	han
Sherman	n Th	iomas	Sheridan	Graham	Rooks	Osborne	Mitchell	Cloud	Clay	Riley	tawatomie	Jackson	Atchison	avenworth
Wallace	Loga	an	Gove	Trego	Ellis	Russell	Lincoln	Ottawa Saline	Dickinsor	Geary	Wabaunse	e Shawne	e Douglas	Johnson
Greeley	Wichita	Scott	Lane	Ness	Rush	Barton	Ellsworth	McPherson		Morris	Lyon	Osage	Franklin	Miami
Hamilton	Kearny	Finn	ey	Hodgeman	Pawnee	Obeffeed	 	Harv		Chas	9	Coffey	Anderson	Linn
			Gray	Ford	Edwards	Stafford	Reno	Sedg		Butler	Greenwood	Woodso	Allen	Bourbon
Stanton	Grant	Haskel			Kiowa	Pratt	Kingman	-			Elk	Wilson	Neosho	Crawford
Morton	Stevens	Seward	Meade	Clark	Comanche	Barber	Harper	r Sumr	ner (Cowley	Chautauqua	a Montgomer	y Labette	Cherokee
	0 Awards 1 Award								ards		3	8 Awar	ds	

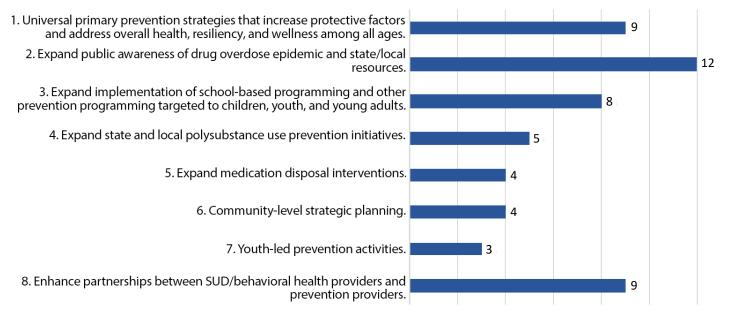
Estimated Budget per Priority Area - 24 Prevention Awards



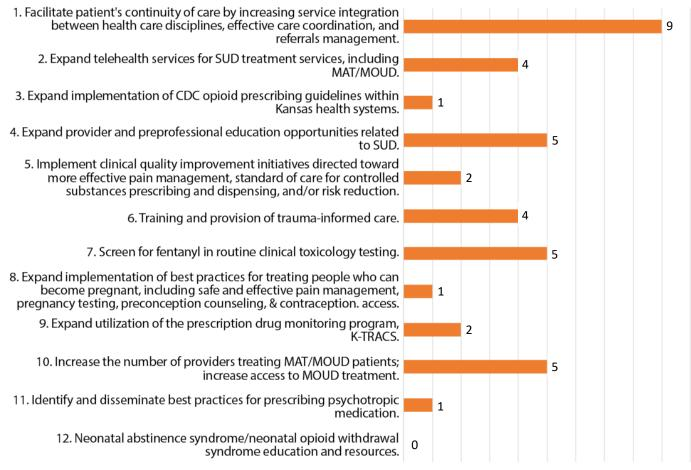
Total Awarded by Budget Category - 24 Prevention Awards



Prevention Strategies Proposed to Address



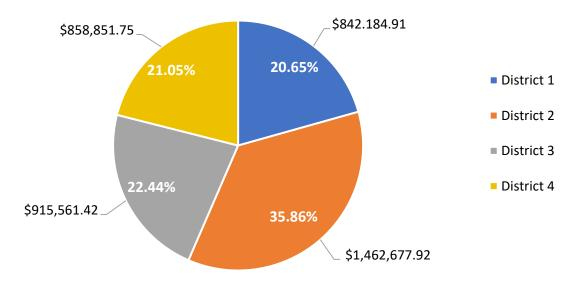
Providers & Health Systems Strategies Proposed to Address



Public Safety & First Responders Strategies Proposed to Address



Funding Allocated by Congressional District Proposed to Serve - 24 Prevention Awards*



Total Prevention Funding Awarded: \$4,079,276.00

*Applications proposing to serve more than one congressional district had total budget split evenly across proposed districts to be served, including statewide proposals split evenly across all four districts.

Disclaimer: all data compiled within this report were collected from the grant applications and budgets submitted by the awarded organization and are simply estimations based on the information provided at the time of application submission. Actual grant results may vary.